

The most recent version of these slides can be found at: <u>https://spack-tutorial.readthedocs.io</u>

RADIUSS Tutorial Series Aug 1-2, 2022



This work was performed under the auspices of the U.S. Department of Energy by Lawrence Livermore National Laboratory under contract DE-AC52-07NA27344.





Tutorial Materials

Find these slides and associated scripts here:

spack-tutorial.rtfd.io

We also have a chat room on Spack slack. You can join here:

slack.spack.io

Join the **#tutorial** channel!

You can ask questions here after the conference is over. Over **1,800 people** can help you on Slack!

🏾 💎 Spack	
latest	Tutorial: S
Search docs	This is a full-day int Practice and Experi 2019.
Main Spack Documentation	You can use these r and read the live de
Basic Installation Tutorial Configuration Tutorial Package Creation Tutorial Developer Workflows Tutorial	Slides
	Practice and Experi Chicago, IL, USA.
latest sc18 sc17 sc16 riken19 pearc19 nsf19 lanl19 isc19 ecp19 Downloads HTML On Read the Docs Project Home Builds Downloads On GitHub View Edit Search	Live Demos We provide scripts sections in the slide 1. We provide tutorial on y the containe
Search docs Hosted by Read the Docs - Privacy Policy	2. When we ho unfamiliar w You should now be



Tutorial Presenters



Greg Becker LLNL



Richarda Butler LLNL



Tamara Dahlgren LLNL



Todd Gamblin LLNL



Monday

Intro	8:00 am
Basics	8:15 am
Concepts	9:00 am
Break	9:30 am
Environments	10:00 am
Configuration	10:45 am
End	11:30 am

Tuesday

Packaging	8:00 am
Developer Workflows	8:45 am
Scripting	9:15 am
Break	9:30 am
Mirrors & Binary Caches	10:00 am
Mirrors & Binary Caches Modules	10:00 am 10:20 am
•	

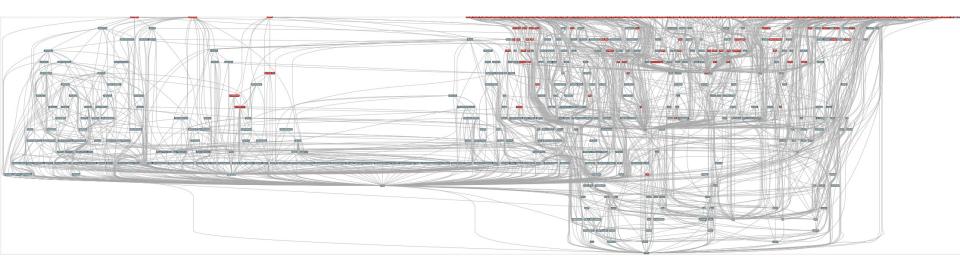


Modern scientific codes rely on icebergs of dependency libraries

71 packages

188 dependencies MFEM: **LBANN:** Neural Nets for HPC Higher-order finite elements 31 packages, **69 dependencies** r-condop: R Genome Data Analysis Tools 179 packages. **527 dependencies**

ECP's E4S stack is even larger than these codes



- Red boxes are the packages in it (about 100)
- Blue boxes are what *else* you need to build it (about 600)
- It's infeasible to build and integrate all of this manually



Some fairly common (but questionable) assumptions made by package managers (conda, pip, apt, etc.)

- 1:1 relationship between source code and binary (per platform)
 - Good for reproducibility (e.g., Debian)
 - Bad for performance optimization

Binaries should be as portable as possible

- What most distributions do
- Again, bad for performance

Toolchain is the same across the ecosystem

- One compiler, one set of runtime libraries
- Or, no compiler (for interpreted languages)

Outside these boundaries, users are typically on their own

High Performance Computing (HPC) violates many of these assumptions

- Code is typically distributed as source With exception of vendor libraries, compilers
- Often build many variants of the same package
 - Developers' builds may be very different
 - Many first-time builds when machines are new
- Code is optimized for the processor and GPU
 - Must make effective use of the hardware
 - Can make 10-100x perf difference
- **Rely heavily on system packages**
 - Need to use optimized libraries that come with machines
 - Need to use host GPU libraries and network
- Multi-language
 - C, C++, Fortran, Python, others all in the same ecosystem

Current





Some Supercomputers

Oak Ridge National Lab Power9 / NVIDIA

RIKEN Fujitsu/ARM a64fx





Lawrence Berkelev National Lab AMD Zen / NVIDIA



Argonne National Lab Intel Xeon / Xe



Oak Ridge National Lab AMD Zen / Radeon



Lawrence Livermore National Lab AMD Zen / Radeon



Materials: spack-tutorial.readthedocs.io

What about containers?

- Containers provide a great way to reproduce and distribute an already-built software stack
- Someone needs to build the container!
 - This isn't trivial
 - Containerized applications still have hundreds of dependencies
- Using the OS package manager inside a container is insufficient
 - Most binaries are built unoptimized
 - Generic binaries, not optimized for specific architectures
- HPC containers may need to be *rebuilt* to support many different hosts, anyway.
 - Not clear that we can ever build one container for all facilities
 - Containers likely won't solve the N-platforms problem in HPC



We need something more flexible to **build** the containers

LLNL-PRES-806064



Spack enables software distribution for HPC


- Spack automates the build and installation of scientific software
- Packages are parameterized, so that users can easily tweak and tune configuration
 - No installation required: clone and go

\$ git clone https://github.com/spack/spack
\$ spack install hdf5

Simple syntax enables complex installs

\$ spack	install	hdf5@1.10.5	
\$ spack	install	hdf5@1.10.5	%clang@6.0
\$ spack	install	hdf5@1.10.5	+threadssafe

\$ spack install hdf5@1.10.5 cppflags="-03 -g3"
\$ spack install hdf5@1.10.5 target=haswell
\$ spack install hdf5@1.10.5 +mpi ^mpich@3.2



- Ease of use of mainstream tools, with flexibility needed for HPC
- In addition to CLI, Spack also:
 - Generates (but does **not** require) *modules*
 - Allows conda/virtualenv-like environments
 - Provides many devops features (CI, container generation, more)



What's a package manager?

Spack is a *package manager* Manages package installation Package - **Does not** a replace Cmake/Autotools Manages dependency relationships Packages built by Spack can have any Manager May drive package-level build systems build system they want Spack manages *dependencies* **High Level** Cmake, Autotools Drives package-level build systems Build Handle library abstractions Ensures consistent builds · Generate Makefiles, etc. System Determining magic configure lines Low Level takes time Make, Ninja Build Handles dependencies among Spack is a cache of recipes commands in a single build System

People who want to use or distribute software for HPC!

1. End Users of HPC Software

Install and run HPC applications and tools

2. HPC Application Teams

Manage third-party dependency libraries

3. Package Developers

People who want to package their own software for distribution

4. User support teams at HPC Centers

People who deploy software for users at large HPC sites



Spack sustains the HPC software ecosystem with the help of its many contributors

Over 6,400 software packages Over 1,050 contributors Contributions (lines of code) over time in packages, by organization LLNL RIT RIKEN 175000 ANL/UIUC Hamburg OVGU 150000 lowa **3vGeomatics** Iowa State CSCS 125000 unknown ΛNI CEA FAU HiSilicon EPFL Other 100000



Nearly 6,000 monthly active users (per documentation site)

2014

2013

75000 50000 25000

1 Day Active Users

317

7 Day Active Users

☐ 14 Day Active Users

7 Day Active Users

% of Total: 100.00% (1,28

1,289

2 28 Day Active Lies

14 Day Active User

2.684

28 Day Active Users

% of Total: 100 00% (535

.K.SDack.ic

5,358





Spack is used on the fastest supercomputers in the world

Includes:

- 1. Fugaku at RIKEN (Fujitsu ARM a64fx)
- 2. Summit at ORNL (Power9/Volta)
- 3. Sierra at LLNL (Power9/Volta)

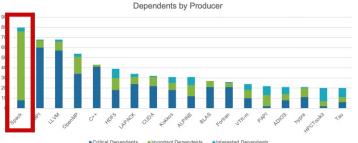
Spack is critical for ECP's mission to create a robust, capable exascale software ecosystem.



	What is E4	S?
The Externe-scale Extends Subwark Stack (E4D) is a community effort to provide open source antheres pockages for developing, adveloping and naming assentice applications on high performance comparing of poly plateriums. (E4D provides from excerte builds and containers of a broad estilection of HPC software packages.		
. ? .	Purpose	Approach
T	E4S exists to accelerate the development, deployment and use of HPC software, lowering	By using Spack as the meta-build tool and providing containers of pre-built binaries for
	the barriers for HPC users. E4S provides containers and turn-key, from-source builds of	Docker, Singularity, Shifter and CharlieCloud, E4S enables the flexible use and testing of a
	more than 80 popular HPC products in programming models, such as MPL deployment levels are all MPT-when 7411	large collection of reusable HPC software packages.
	development tools such as HPCToolist, TAU and PAP; math libraries such as PETSc and Trilinos; and Data and Viz tools such as HDFS and Paraview.	
_	Platforms	Testing

EXASCALE COMPUTING PROJECT

- Spack will be used to build software for the three upcoming U.S. exascale systems
- ECP has built the Extreme Scale Scientific Software Stack (E4S) with Spack – more at https://e4s.io
- Spack will be integral to upcoming ECP testing efforts.



Spack is the most depended-upon project in ECP



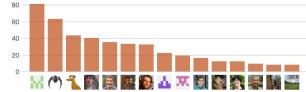
One month of Spack development is pretty busy!

October 12, 2021 - November 12, 2021

Period: 1 month -

Overview				
671 Active Pull Requests		145 Active Issues		
ి⊸ 536 Merged Pull Requests	រិ រ 135 Open Pull Requests	⊘ 75 Closed Issues	⊙70 New Issues	

Excluding merges, **173 authors** have pushed **571 commits** to develop and **634 commits** to all branches. On develop, **703 files** have changed and there have been **20,730 additions** and **3,807 deletions**.



S 1 Release published by 1 person

🛇 v0.17.0

published 7 days ago

⊱ 536 Pull requests merged by 151 people

Join #tutorial on Slack: slack.spack.io Materials: spack-t

Materials: spack-tutorial.readthedocs.io



Spack's widespread adoption has drawn contributions and collaborations with many vendors

- AWS invests significantly in cloud credits for Spack build farm
 - Joint Spack tutorial with AWS had 125+ participants
 - Joint AWS/AHUG Spack Hackathon drew 60+ participants
- AMD has contributed ROCm packages and compiler support
 - 55+ PRs mostly from AMD, also others
 - ROCm, HIP, aocc packages are all in Spack now
- HPE/Cray is doing internal CI for Spack packages, in the Cray environment
- Intel contributing OneApi support and licenses for our build farm
- NVIDIA contributing NVHPC compiler support and other features
- Fujitsu and RIKEN have contributed a huge number of packages for ARM/a64fx support on Fugaku
- **ARM** and **Linaro** members contributing ARM support

Join #tutorial on Slack: slack.spack.io

400+ pull requests for ARM support from various companies

aws



arm

Spack is not the only tool that automates builds



- "Functional" Package Managers
- Nix
- GNU Guix



- Build-from-source Package Managers
 - Homebrew, LinuxBrew
 - MacPorts
 - Gentoo

Other tools in the HPC Space:



- Easybuild
 - An installation tool for HPC
 - Focused on HPC system administrators different package model from Spack
 - Relies on a fixed software stack harder to tweak recipes for experimentation



- Conda
 - Very popular binary package manager for data science
 - Not targeted at HPC; generally has unoptimized binaries

<u>https://nixos.org/</u> https://www.gnu.org/s/guix/

<u>http://brew.sh</u> https://www.macports.org <u>https://gentoo.org</u>

http://hpcugent.github.io/easybuild/

https://conda.io



Hands-on Time: Spack Basics

Follow script at script at spack-tutorial.readthedocs.io



Join **#tutorial** on Slack: **slack.spack.io** Materials: **spack-tutorial.readthedocs.io**

LLNL-PRES-806064

Core Spack Concepts



Most existing tools do not support combinatorial versioning

- Traditional binary package managers
 - RPM, yum, APT, yast, etc.
 - Designed to manage a single stack.
 - Install one version of each package in a single prefix (/usr).
 - Seamless upgrades to a *stable, well tested* stack
- Port systems
 - BSD Ports, portage, Macports, Homebrew, Gentoo, etc.
 - Minimal support for builds parameterized by compilers, dependency versions.
- Virtual Machines and Linux Containers (Docker)
 - Containers allow users to build environments for different applications.
 - Does not solve the build problem (someone has to build the image)
 - Performance, security, and upgrade issues prevent widespread HPC deployment.



Spack provides a *spec* syntax to describe customized package configurations

- \$ spack install mpileaks
- \$ spack install mpileaks@3.3
- \$ spack install mpileaks@3.3 %gcc@4.7.3
- \$ spack install mpileaks@3.3 %gcc@4.7.3 +threads
- \$ spack install mpileaks@3.3 cppflags="-03 -g3"
- \$ spack install mpileaks@3.3 target=cascadelake
- \$ spack install mpileaks@3.3 ^mpich@3.2 %gcc@4.9.3

unconstrained

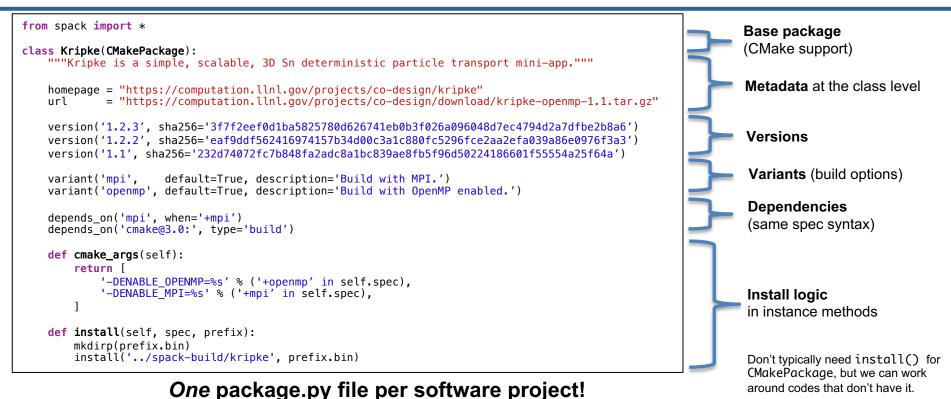
- @ custom version
- % custom compiler
- +/- build option
- set compiler flags
- set target microarchitecture
- ^ dependency constraints
- Each expression is a *spec* for a particular configuration
 - Each clause adds a constraint to the spec
 - Constraints are optional specify only what you need.
 - Customize install on the command line!
- Spec syntax is recursive

LLNL-PRES-806064

Full control over the combinatorial build space



Spack packages are *parameterized* **using the spec syntax** Python DSL defines many ways to build



LLNL-PRES-806064

23

Conditional variants simplify packages

CudaPackage: a mix-in for packages that use CUDA

```
class CudaPackage(PackageBase):
    variant('cuda', default=False,
            description='Build with CUDA')
```

```
variant('cuda_arch',
        description='CUDA architecture',
        values=any_combination_of(cuda_arch_values),
        when='+cuda')
```

```
depends_on('cuda', when='+cuda')
```

depends_on('cuda@9.0:', depends_on('cuda@9.0:', depends_on('cuda@10.0:',

when='cuda_arch=70') when='cuda_arch=72') when='cuda_arch=75')

conflicts('%gcc@9:', when='+cuda ^cuda@:10.2.89 target=x86_64:') conflicts('%gcc@9:', when='+cuda ^cuda@:10.1.243 target=ppc64le:') cuda is a variant (build option)

cuda_arch is only present if cuda is enabled

dependency on cuda, but only if cuda is enabled

constraints on cuda version

compiler support for x86_64 and ppc64le

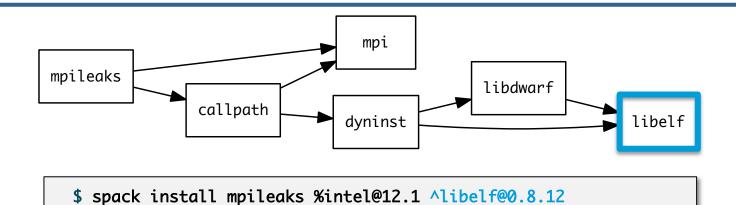
There is a lot of expressive power in the Spack package DSL.

LLNL-PRES-806064

Join #tutorial on Slack: spackpm.herokuapp.com Materials: spack-tutorial.readthedocs.io



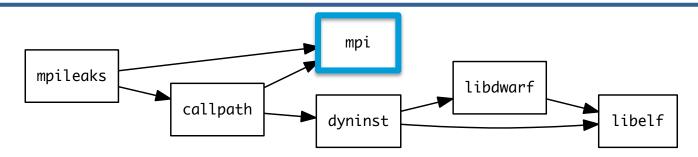
Spack Specs can constrain versions of dependencies



- Spack ensures one configuration of each library per DAG
 - Ensures ABI consistency.
 - User does not need to know DAG structure; only the dependency names.
- Spack can ensure that builds use the same compiler, or you can mix
 - Working on ensuring ABI compatibility when compilers are mixed.



Spack handles ABI-incompatible, versioned interfaces like MPI



- mpi is a virtual dependency
- Install the same package built with two different MPI implementations:

\$ spack install mpileaks ^mvapich@1.9

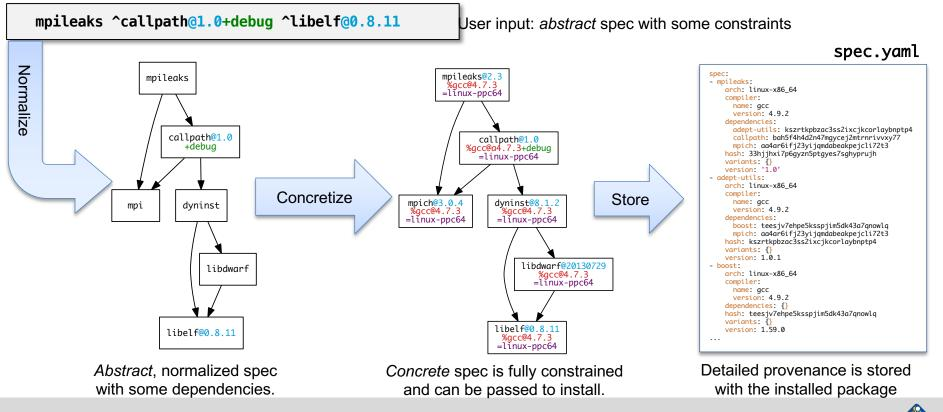
\$ spack install mpileaks ^openmpi@1.4:

Let Spack choose MPI implementation, as long as it provides MPI 2 interface:

\$ spack install mpileaks ^mpi@2



Concretization fills in missing configuration details when the user is not explicit.

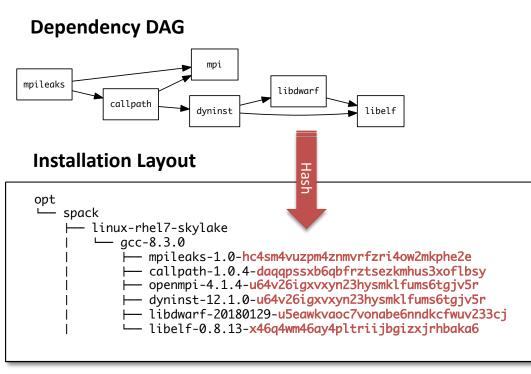


Join #tutorial on Slack: slack.spack.io

Materials: spack-tutorial.readthedocs.io

LLNL-PRES-806064

Hashing allows us to handle combinatorial complexity



- Each unique dependency graph is a unique *configuration*.
- Each configuration in a unique directory.
 - Multiple configurations of the same package can coexist.

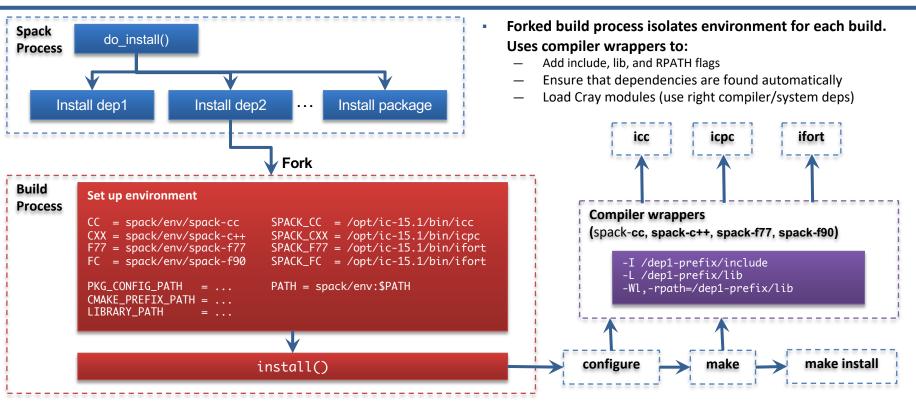
Hash of entire directed acyclic graph (DAG) is appended to each prefix.

Installed packages automatically find dependencies

- Spack embeds RPATHs in binaries.
- No need to use modules or set LD_LIBRARY_PATH
- Things work the way you built them



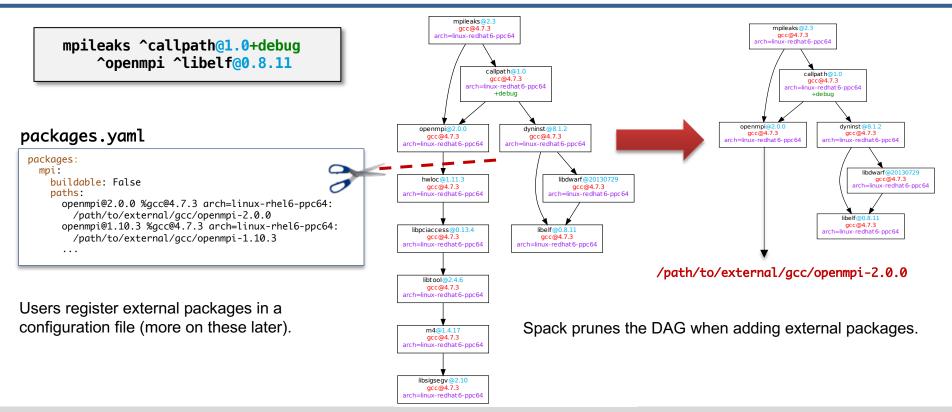
An isolated compilation environment allows Spack to easily swap compilers



Join #tutorial on Slack: slack.spack.io

LLNL-PRES-806064

We can configure Spack to build with external software

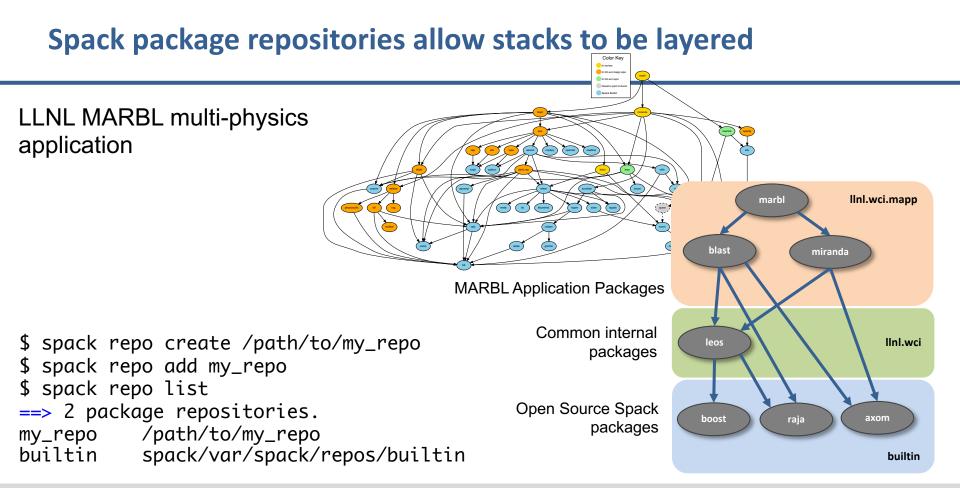


Join #tutorial on Slack: slack.spack.io

LLNL-PRES-806064

Materials: spack-tutorial.readthedocs.io



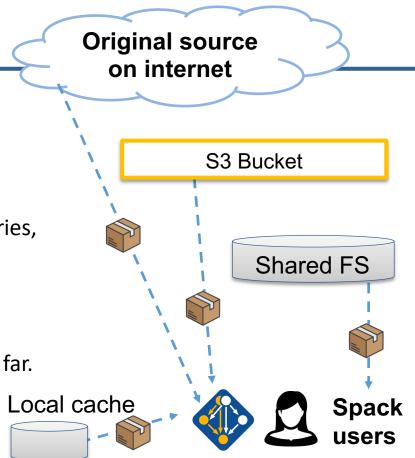


LLNL-PRES-806064

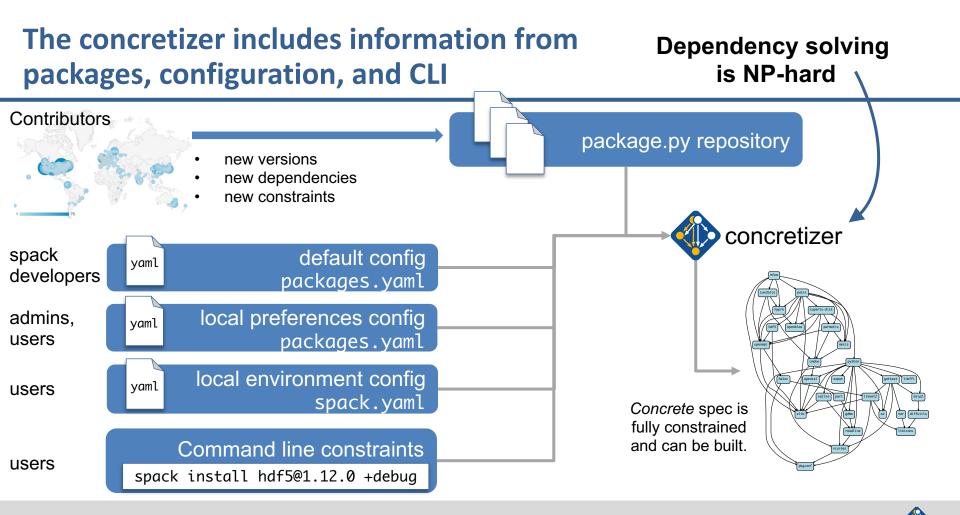


Spack mirrors

- Spack allows you to define *mirrors:*
 - Directories in the filesystem
 - On a web server
 - In an S3 bucket
- Mirrors are archives of fetched tarballs, repositories, and other resources needed to build
 - Can also contain binary packages
- By default, Spack maintains a mirror in var/spack/cache of everything you've fetched so far.
- You can host mirrors internal to your site
 - See the documentation for more details







Join **#tutorial** on Slack: **slack.spack.io** Materials: **spack-tutorial.readthedocs.io**

LLNL-PRES-806064

We use logic programming to simplify package solving

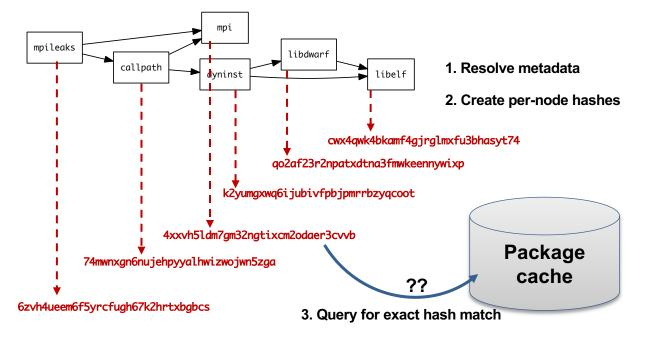
- New concretizer leverages Clingo (see potassco.org)
- Clingo is an Answer Set Programming (ASP) solver
 - ASP looks like Prolog; leverages SAT solvers for speed/correctness
 - ASP program has 2 parts:
 - 1. Large list of facts generated from our package repositories and config
 - 2. Small logic program (~800 lines)
 - includes constraints and optimization criteria
- New algorithm on the Spack side is conceptually simpler:
 - Generate facts for all possible dependencies, send to logic program
 - Optimization criteria express preferences more clearly
 - Build a DAG from the results
- New concretizer solves many specs that old concretizer can't
 - Backtracking is a huge win many issues resolved
 - Conditional logic that was complicated before is now much easier

ackage: uc declared("ucx" on declared("ucx single_value("ucx", "thread_multiple") fault_value("ucx", "thread_multiple", "thread_multiple", "False" possible_value("ucx" possible_value("ucx" "thread multiple" clared_dependency("ucx", "numactl". "build" "link") ency("ucx", "numactl" "numactl"), node("ucx") depends_on("ucx". "rdma-core" "build" "ucx", "rdma-core", "link") "rdma-core"), node("ucx") Package: util-linux rsion_declared("util-linux", "2.29.2", 0) rsion_declared("util-linux", "2.29.1", 1) ion_declared("util-linux", "2.25", 2) riant("util-linux", "libuuid") iant_single_value("util-linux", "libuuid") default_value("util-linux", "libuuid", "True") sible_value("util-linux", "libuuid", "False") sible value("util-linux", "libuuid" clared_dependency("util-linux", "pkgconfig", "build") eclared_dependency("util-linux", "pkgconfig", "link") pkgconfig") :- depends_on("util-linux", "pkgconfig"), node("util-linux") clared_dependency("util-linux", "python", "build") lared_dependency("util-linux", "python", "link") :- depends_on("util-linux", "python"), node("util-linux")

Some facts for the HDF5 package



--fresh only reuses builds if hashes match



- Hash matches are very sensitive to small changes
- In many cases, a satisfying cached or already installed spec can be missed
- Nix, Spack, Guix, Conan, and others reuse this way



--reuse (now the default) is more aggressive

- --reuse tells the solver about all the installed packages!
- Add constraints for all installed packages, with their hash as the associated ID:

installed_hash("openssl","lwatuuysmwkhuahrncywvn77icdhs6mn"). imposed_constraint("lwatuuysmwkhuahrncywvn77icdhs6mn","node","openssl"). imposed_constraint("lwatuuysmwkhuahrncywvn77icdhs6mn","version","openssl","1.1.1g"). imposed_constraint("lwatuuysmwkhuahrncywvn77icdhs6mn","node_platform_set","openssl","darwin"). imposed_constraint("lwatuuysmwkhuahrncywvn77icdhs6mn","node_platform_set","openssl","catalina"). imposed_constraint("lwatuuysmwkhuahrncywvn77icdhs6mn","node_target_set","openssl","catalina"). imposed_constraint("lwatuuysmwkhuahrncywvn77icdhs6mn","node_target_set","openssl","x86_64"). imposed_constraint("lwatuuysmwkhuahrncywvn77icdhs6mn","variant_set","openssl","systemcerts","True"). imposed_constraint("lwatuuysmwkhuahrncywvn77icdhs6mn","node_compiler_set","openssl","apple-clang"). imposed_constraint("lwatuuysmwkhuahrncywvn77icdhs6mn","node_compiler_version_set","openssl","apple-clang","12.0.0"). imposed_constraint("lwatuuysmwkhuahrncywvn77icdhs6mn","concrete","openssl","apple-clang","12.0.0"). imposed_constraint("lwatuuysmwkhuahrncywvn77icdhs6mn","concrete","openssl","apple-clang","12.0.0"). imposed_constraint("lwatuuysmwkhuahrncywvn77icdhs6mn","depends_on","openssl","zlib","build"). imposed_constraint("lwatuuysmwkhuahrncywvn77icdhs6mn","depends_on","openssl","zlib","luihk"). imposed_constraint("lwatuuysmwkhuahrncywvn77icdhs6mn","depends_on","openssl","zlib","luihk").



Telling the solver to minimize builds is surprisingly simple in ASP

1. Allow the solver to *choose* a hash for any package:

{ hash(Package, Hash) : installed_hash(Package, Hash) } 1 :- node(Package).

2. Choosing a hash means we impose its constraints:

impose(Hash) :- hash(Package, Hash).

3. Define a build as something *without* a hash:

build(Package) :- not hash(Package, _), node(Package).

4. Minimize builds!

LLNL-PRES-806064

#minimize { 1@100,Package : build(Package) }.



With and without --reuse optimization

	e):solver> spack solve -Il hdf5			
	t of 9 considered solutions.			
	imization Criteria:			
	ity Criterion	Installed		
1	number of packages to build (vs. reuse)		20	
2	deprecated versions used	0	0	
3	version weight	0	0	
4	number of non-default variants (roots)	0	0	
5	preferred providers for roots	0	0	
6	default values of variants not being use		0	
7	number of non-default variants (non-root		0	
8	preferred providers (non-roots)	0	0	
9	compiler mismatches	0	0	
10	OS mismatches	0	0	
11	non-preferred OS's	0	0	
12	version badness	0	2	
13	default values of variants not being use		0	
14	non-preferred compilers	0	0	
15	target mismatches	0	0	
16	non-preferred targets	0	0	
- 77	ngfs3 hdf5@1.10.7%apple-clang@13.0.0~cxx~for	tran-bl-ino-java+mni+ch	anod-szin-th	readsafettools ani-default
	/lovg ^cmake@3.21.4%apple-clang@13.0.0~a			
	pageo ^ncurses@6.2%apple-clang@13.0.			
	ureok ^pkgconf@1.8.0%apple-clang			
	<pre><dd display="block"></dd></pre>			biasur-skylake
	5a265 ^perl@5.34.0% apple-clang@1			
				hes=b231fcc4d5cff05e5c3a48
		ng@13.0.0~debug~pic+sha		
		le-clang@13.0.0 arch=da		
- fui				itic arch=darwin-bigsur-sky
		@13.0.0 arch=darwin-big		
		e-clang@13.0.0 arch=dar		:kvlake
		ng@13.0.0+optimize+pic+		
	<pre>lfobh ^openmpi@4.1.1%apple-clang@13.0.0~</pre>			
- zrı	<pre>uns75 ^hwloc@2.6.0%apple-clang@13.0.</pre>	0~cairo~cuda~gl~libudev	/+libxml2~net	loc~nvml~opencl~pci~rocm+s
- ib4	fnkf ^libxml2@2.9.12%apple-clar			
– dwi		13.0.0~pic libs=shared,		
	itnbl ^libevent@2.1.12%apple-clang@1			
- h7:	jalyu ^openssh@8.7p1%apple-clang@13.	0.0 arch=darwin-bigsur-		
	7bgx2 ^libedit@3.1-20210216%appl			

Pure hash-based reuse: all misses


Rest of	<pre>spack> spack solvereuse -Il hdf5</pre>				
	f 10 considered solutions.				
	zation Criteria:				
Priority		Installed	ToBuild		
1	number of packages to build (vs. reuse)		4		
2	deprecated versions used	0	0		
3	version weight	0	0		
4	number of non-default variants (roots)	0	0		
5	preferred providers for roots	0	0		
6	default values of variants not being used (roots)	0	0		
7	number of non-default variants (non-roots)	2	0		
8	preferred providers (non-roots)	0	0		
9	compiler mismatches	0	0		
10	OS mismatches	0	0		
11	non-preferred OS's	0	0		
12	version badness	6	0		
13	default values of variants not being used (non-roots)	1	0		
14	non-preferred compilers	15	4		
15	target mismatches	0	0		
10					
16 - yfkfn					
- yfkfn: [+] zd4m2 [+] 53i52 [+] us36b [+] 74mwn: - Bijfn	<pre>sp hdf5@1.10.7%apple-clang@12.0.5~cxx~fortran-hl~ipo-jo 6e</pre>	ava+mpi+sh enssl+ownl rmlib abi= temcerts a e+pic+shar cxx~cxx_ex	ared~szip~th ibs~qt build none arch=da rch=darwin-b ed arch=darw ceptions+gpf	Ltype=Release irwin-bigsur-s igsur-skylake in-bigsur-sky s~internal-he	e arch=darwii skylake ylake ylake wloc~java~le
- yfkfn [+] zd4m2 [+] 53i52 [+] us36b [+] 74mwn - 3ijfn - jxexyl	<pre>sp hdf5@1.10.7%apple-clang@12.0.5~cxx~fortran~hl~ipo-ja 6e</pre>	ava+mpi+sh enssl+ownl rmlib abi= temcerts a e+pic+shar cxx~cxx_ex gl~libudev	ared~szip~th ibs~qt build none arch=da rch=darwin-b ed arch=darw ceptions+gpf +libxml2~net	Ltype=Release irwin-bigsur-s igsur-skylake rin-bigsur-sky s~internal-hw loc~nvml~oper	e arch=darwii skylake ylake ylake wloc~java~le
- yfkfn [+] zd4m2 [+] 53i52 [+] us36b [+] 74mwn - 3ijfn - jxexyl [+] ckdn5	hdf5@1.10.7%apple-clang@12.0.5~cxx-fortran-hl~ipo-ja 66	ava+mpi+sh enssl+ownl rmlib abi= temcerts a e+pic+shar cxx~cxx_ex gl~libudev on arch=da	ared~szip~th ibs~qt build none arch=da rch=darwin-b ed arch=darw ceptions+gpf +libxml2~net rwin-bigsur-	_type=Release rwin-bigsur-s rigsur-skylake rin-bigsur-sky s~internal-hw loc~nvml~oper skylake	e arch=darwin skylake v/lake vloc~java~len ncl~pci~rocm
- yfkfn: [+] zd4m2/ [+] 53i52 [+] us36b [+] 74mwn: - Bijfn: - jxexyl [+] ckdn5 [+] ckdn5	<pre>sp hdf5@1.10.7%apple-clang@12.0.5~cxx~fortran~hl~ipo-ja</pre>	ava+mpi+sh enssl+ownl rmlib abi= temcerts a e+pic+shar cxx~cxx_ex gl~libudev on arch=da ibs=shared	ared~szip~th ibs~qt build none arch=da rch=darwin-b ed arch=darwin-b ed arch=darwin-b ceptions+gpf +libxml2~net rwin-bigsur- ,static arch	Ltype=Release rwin-bigsur-s rigsur-skylake rin-bigsur-sky s~internal-hw Cloc~nvml~oper skylake =darwin-bigsu	e arch=darwi skylake vlake vloc~java~le ncl~pci~rocm ur-skylake
- yfkfn [+] zd4m2([+] 53i52 [+] us36b [+] 74mwn - 3ijfn - jxexyl [+] ckdn5: [+] c7aua [+] c2yum	<pre>sp hdf5@1.10.7%apple-clang@12.0.5~cxx-fortran-hl~ipo-jd 6</pre>	ava+mpi+sh enssl+ownl rmlib abi= temcerts a e+pic+shar cxx~cxx_ex gl~libudev on arch=da ibs=shared,	ared~szip~th ibs~qt build none arch=da rch=darwin-b ed arch=darw ceptions+gpf +libxml2~net rwin-bigsur- ,static arch static arch=	Ltype=Release rwin-bigsur-s rigsur-skylake rin-bigsur-sky s~internal-hw Cloc~nvml~oper skylake =darwin-bigsu	e arch=darwi skylake vlake vloc~java~le ncl~pci~rocm ur-skylake
- yfkfn [+] zd4m2! [+] 53i52 [+] us36b [+] 74mwn - 3ijfn - jxexyl [+] ckdn5 [+] ckdn5 [+] c7aua [+] c2yum [+] grgtl	<pre>hdf5@1.10.7%apple-clang@12.0.5~cxx-fortran-hl~ipo-jd 6</pre>	ava+mpi+sh enssl+ownl rmlib abi= temcerts a e+pic+shar cxx~cxx_ex gl~libudev on arch=da ibs=shared, darwin-big	ared-szip-th ibs-qt build none arch=da rch=darwin-b ed arch=darw ceptions+gpf +libxml2-net rwin-bigsur- ,static arch= sur-skylake	_type=Release irwin-bigsur-s iigsur-skylake in-bigsur-sky is-internal-hw :loc~nvml~oper skylake =darwin-bigsu darwin-bigsu	e arch=darwi skylake vlake vloc~java~le ncl~pci~rocm ur-skylake
- yfkfn [+] zd4m2! [+] 53i52! [+] us36b! [+] 74mwn - Bijfn - Bijfn - jxexyl [+] ckdn5: [+] ckdn5: [+] craua [+] c7aua [+] mc66i - nnc66i	<pre>hdf5@1.10.7%apple-clang@12.0.5~cxx~fortran~hl~ipo-jd 64 ^cmake@3.21.1%apple-clang@12.0.5~doc+ncurses+ope xr ^copenssl@1.1.11%apple-clang@12.0.5~docs+syst xg ^clibwl.2.11%apple-clang@12.0.5~docs+syst ^copenmpi@4.1.1%apple-clang@12.0.5~docs-cuda-c b7 ^hwloc@2.6.0%apple-clang@12.0.5~cdroc-cuda-c clibwnl2@2.9.12%apple-clang@12.0.5~pthe b3 ^libkonv@1.16%apple-clang@12.0.5-clib gx ^xz@5.2.5%apple-clang@12.0.5-apthe clibevent@2.1.12%apple-clang@12.0.5-apthe clibevent@2.0.5-apthe clibeven</pre>	ava+mpi+sh enssl+ownl mmlib abi= temcerts a e+pic+shar txx~cxx_ex gl~libudev on arch=da ibs=shared, darwin-big arch=darw	ared-szip~th ibs~qt build none arch=da rch=darwin-b ed arch=darw ceptions+gpf tibwml2-net rwin-bigsur- ,static arch static arch static arch static arch static arch in-bigsur-sk	_type=Release irwin-bigsur-s iigsur-skylake in-bigsur-sky is-internal-hw :loc~nvml~oper skylake =darwin-bigsu darwin-bigsu	e arch=darwi skylake vlake vloc~java~le ncl~pci~rocm ur-skylake
- yfkfn [+] zd4m2 [+] 33i52 [+] us36b [+] 74mwn - 3ijfn - 3ijfn - jxexy [+] ckdn5 [+] c7aua [+] c2yum [+] gngt1 - nnc6 [+] 53xbk	<pre>sp hdf5@1.10.7%apple-clang@12.0.5~cxx-fortran-hl~ipo-jd 6</pre>	ava+mpi+sh enssl+ownl mmlib abi= temcerts a e+pic+shan cxx~cxx_ex gl~libudev on arch=da ibs=shared, darwin-big arch=darw in-bigsur-	ared-szip~th ibs~qt build none arch=da rch=darwin-b ed arch=darw ceptions+gpf +libxml2~net +libxml2~net static arch= sur-skylake skylake	Ltype=Release rwin-bigsur-s igsur-skylake in-bigsur-sky s~internal-hw loc-nvml~oper skylake =darwin-bigsu darwin-bigsur	e arch=darwi skylake vlake vloc~java~le ncl~pci~rocm ur-skylake
- yfkfn [+] zd4m2: [+] 33152: [+] us36b [+] 74mwn - jixxyl [+] ckdn5 [+] ckdn5 [+] ckdn5 [+] craua [+] cyum [+] grgtl - hnc66 [+] 33xbk [+] snhgl	<pre>hdf5@1.10.7%apple-clang@12.0.5~cxx-fortran-hl~ipo-jd 66</pre>	ava+mpi+sh enssl+ownl rmlib abi= temcerts a e+pic+shar cxx~cxx_ex gl~libudev on arch=da ibs=shared, darwin-big arch=darw in-bigsur- 5 arch=dar	ared-szip-th ibs-qt build none arch=da rch=darwin-b ed arch=darw ceptions+gpf +libxml2-net rwin-bigsur- static arch= sur-skylake in-bigsur-sk skylake win-bigsur-sk	Ltype=Release rwin-bigsur-s igsur-skylake in-bigsur-sky is-internal-hw loc-nyml-oper skylake edarwin-bigsur ylake kylake	e arch=darwi skylake e vloc~java~le ncl~pci~rocm ur-skylake r-skylake
- yfkfn [+] zd4m2/ [+] 33152 [+] us36b/ [+] Z4mwn - 3ijfn - 3ijfn - jixexy [+] ckdn5 [+] k7aua [+] k7aua [+] gngtl - nnc66 [+] 3bkmt [+] shkmt	hdf5@1.10.7%apple-clang@12.0.5~cxx~fortran-hl~ipo-jo Arcmake@3.21.1%apple-clang@12.0.5~doc+ncurses+op Arcurses@6.2%apple-clang@12.0.5~symlinks+ter Aopenssl@1.1.11%apple-clang@12.0.5~docs+syst Aopenmpi@4.1.1%apple-clang@12.0.5~docs+syst Aopenmpi@4.1.1%apple-clang@12.0.5~ctairo-cuda-c Ahubac@2.6.0%apple-clang@12.0.5~ctairo-cuda-c Ahubac@2.6.0%apple-clang@12.0.5~pthe bi Arcurses.25%apple-clang@12.0.5~ptic lit Apkgconf@1.8.0%apple-clang@12.0.5 arch-adarwi Albevent&2.1.12%apple-clang@12.0.5 arch-adarwi Albedi%3.1-20210216%apple-clang@12.0.5 Albedi%3.1-20210216%apple-clang@12.0.5 Aperl@5.34.0%apple-clang@12.0.5+cpanm+shared	ava+mpi+sh enssl+ownl mlib abi= temcerts a e+pic+shan cxx~cxx_ex on arch=da bs=shared, darwin-big arch=darw in-bigsur- 5 arch=darw d+threads	ared-szip-th ibs-qt build none arch=darwin-b ed arch=darwin-g ed arch=darwin ceptions+gpf +libxml2-net win-bigsur-skylake win-bigsur-sk skylake win-bigsur-sa	_type=Release rwin-bigsur-s igsur-skylakk 'in-bigsur-sky 's-internal-hw loc~nvml~oper skylake =darwin-bigsu darwin-bigsu ylake kylake bigsur-skylak	e arch=darwi skylake ? /lake wloc~java~le ncl~pci~rocm ur-skylake *-skylake
- yfkfn [+] zd4m2 [+] 53i52 [+] Js36b [+] Z4mw1 - 3ijfn - jxexyJ [+] ckdn5 [+] grgtl - nc66 [+] 63xbk [+] abknt [+] abknt [+] trvki	<pre>hdf5@1.10.7%apple-clang@12.0.5~cxx-fortran-hl~ipo-jd 6</pre>	ava+mpi+sh enssl+ownl milb abi= temcerts a e+pic+shan xx-cxx_ex gl~libudes bs=shared, darwin-big arch=dar in-bigsur- 5 arch=dar d+threads tcx-dacs	ared-szip-th ibs-qt build none arch=dd rch=ddrwin-b ed arch=ddrwin- ed arch=darwin- ictur ceptions+gpf +libxml2-net rwin-bigsur-sk skylake win-bigsur-sk skylake skylake skylake skylake skylake skylakes skylake	Ltype=Release rwin-bigsur-sky igsur-skylak in-bigsur-sky s-internal-hu loc-nvml-oper skylake =darwin-bigsu darwin-bigsur ylake kylake kylake bigsur-skylak bigsur-skylak	e arch=darwi skylake ? 'lake vloc~java~le ccl~pci~rocm ur-skylake skylake f05e5c3a4814
- yfkfn [+] zd4m2! [+] 53i52 [+] 24mwn - 3ijfn - jexyy [+] ckdn5 [+] c2yum, [+] grgtl - nnc66 [+] 63xbk [+] abkmti [+] tmkti [+] 7d5wo	<pre>hdf5@1.10.7%apple-clang@12.0.5~cxx~fortran-hl~ipo-jd</pre>	ava+mpi+sh ensil+ownl mmlib abi= temcerts a +pictshar cxx-cxx_ex gl-libudev on arch=da libs=shared, darwin-big arch=darw in-bigsur- 5 arch=dar +threads +cxx-docs+ ictshared	ared-szip-th ibs-qt build none arch=dar rch=darwin-b ed arch-darw ceptions+gpf +libxml2-net rwin-bigsur- static arch static arch static arch static arch static arch static arch static arch skylake win-bigsur-sk skylake win-bigsur-sk arch-darwin- stl patches= arch-darwin-	Ltype=Release rwin-bigsur-sky igsur-skylak in-bigsur-sky s-internal-hu loc-nvml-oper skylake =darwin-bigsu darwin-bigsur ylake kylake kylake bigsur-skylak bigsur-skylak	e arch=darwi skylake ? 'lake vloc~java~le ccl~pci~rocm ur-skylake skylake f05e5c3a4814
- yfkfn [+] zd4m2 [+] 53i52 [+] Js36b [+] Z4mwn - 3ijfn - jxexyJ [+] ckdn5 [+] ckdn5 [+] grgtl - mc66 [+] 63xbk [+] shht [+] abknt [+] nvki	<pre>hdf5@1.10.7%apple-clang@12.0.5~cxx-fortran-hl~ipo-jd Amake@3.21.1%apple-clang@12.0.5~doc+ncurses+op- Ancurses#06.2%apple-clang@12.0.5~doc+ncurses+op- Ancurses#06.2%apple-clang@12.0.5~docs+syst Aptimelet.1.11%apple-clang@12.0.5~docs+syst Aptimelet.1.11%apple-clang@12.0.5~docs+syst Aptimelet.1.11%apple-clang@12.0.5~docs+syst Aptimelet.1.11%apple-clang@12.0.5~docs+syst Aptimelet.2.9.12%apple-clang@12.0.5~pythe Alibiconv@1.16%apple-clang@12.0.5~pythe Alibiconv@1.16%apple-clang@12.0.5~pythe Alibiconv@1.16%apple-clang@12.0.5~pythe Alibiconv@1.16%apple-clang@12.0.5~pythe Alibiconv@1.16%apple-clang@12.0.5~pythe Alibiconv@1.16%apple-clang@12.0.5~pythe Alibiconv@1.12%apple-clang@12.0.5~pythe Alibiconv@1.12%apple-clang@12.0.5~pythe Alibiconv@1.12%apple-clang@12.0.5~pythe Alibiconv@1.12%apple-clang@12.0.5~pythe Alibiconv@1.12%apple-clang@12.0.5~pythe Appenssh@3.6p1%apple-clang@12.0.5~pythe Alibiconv@1.12%apple-clang@12.0.5~pythe Alibiconv@1.12%apple-clang@12.0.5~pythe Alibiconv@1.12%apple-clang@12.0.5~pythe Appenssh@3.6p1%apple-clang@12.0.5~pythe Appenssh@3.1.9%apple-clang@12.0.5~pythe Appenssh@3.1.9%apple-clang@12.0.5~pythe Appenssh@3.6p1%apple-clang@12.0.5~pythe Appenssh@3.1.9%apple-clang@12.0.5~pythe Appenssh@3.6p1%apple-clang@12.0.5~pythe Appenssh@3.1.9%apple-clang@12.0.5~pythe Appenssh@3.1.9%apple-clang@12.0.5~pythe Appenssh@3.1.9%apple-clang@12.0.5~pythe Appenssh@3.1.9%apple-clang@12.</pre>	ava+mpi+sh enssl+ownl mlib abi= temcerts a ethict+share cxx-cxx_ex gl~libudevo ps=shared, darwin-big arch=darw in-bigsur- 5 arch=dar H-threads tcxx-docs+ ic+shared in-bigsur-	ared-szip-th ibs-qt build none arch=da rch=darwin-b ed arch-darw ceptions+gpf Hibwnl2-net rwin-bigsur-s static arch= sur-skylake win-bigsur-sk skylake win-bigsur-sk arch=darwin- stl patches= arch=darwin- skylake	_type=Release rwin-bigsur-skylake in-bigsur-skylake iloc-nvml-oper skylake edarwin-bigsu darwin-bigsu ylake kylake bigsur-skylak bigsur-skylak	e arch=darwin skylake ? /lake vloc~java~lej ccl~pci~rocm ur -skylake skylake f05e5c3a4814

With reuse: 16 packages were reusable

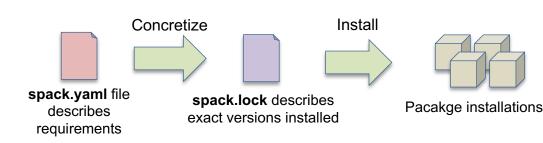


Use `spack spec` to see the results of concretization

\$ spack spec mpileaks Input spec
mpileaks
Concretized
<pre>mpileaks@1.0%gcc@5.3.0 arch=darwin-elcapitan-x86_64 ^adept-utils@1.0.1%gcc@5.3.0 arch=darwin-elcapitan-x86_64 ^boost@1.61.0%gcc@5.3.0+atomic+chrono+date_time~debug+filesystem~graph ~icu_support+iostreams+locale+log+math~mpi+multithreaded+program_options ~python+random +regex+serialization+shared+signals+singlethreaded+system +test+thread+timer+wave arch=darwin-elcapitan-x86_64 ^bzip2@1.0.6%gcc@5.3.0 arch=darwin-elcapitan-x86_64 ^lib@1.2.8%gcc@5.3.0 arch=darwin-elcapitan-x86_64 ^hwloc@1.11.3%gcc@5.3.0 arch=darwin-elcapitan-x86_64 ^libpciaccess@0.13.4%gcc@5.3.0 arch=darwin-elcapitan-x86_64 ^libtool@2.4.6%gcc@5.3.0 arch=darwin-elcapitan-x86_64 ^libtool@2.4.6%gcc@5.3.0 arch=darwin-elcapitan-x86_64 ^libtool@2.4.6%gcc@5.3.0 arch=darwin-elcapitan-x86_64 ^libsigsegv@2.10%gcc@5.3.0 arch=darwin-elcapitan-x86_64 ^libsigsegv@2.10%gcc@5.3.0 arch=darwin-elcapitan-x86_64 ^libsigsegv@2.10%gcc@5.3.0 arch=darwin-elcapitan-x86_64 ^libsigsegv@2.10%gcc@5.3.0 arch=darwin-elcapitan-x86_64 ^libsigsegv@2.10%gcc@5.3.0 arch=darwin-elcapitan-x86_64 ^libsigsegv@2.3.0 arch=darwin-elcapitan-x86_64 ^libsigsegv@2.3.0 arch=darwin-elcapitan-x86_64 ^libsigsegv@2.3.0 arch=darwin-elcapitan-x86_64 ^libdwarf@20160507%gcc@5.3.0 arch=darwin-elcapitan-x86_64 ^libelf@0.8.13%gcc@5.3.0 arch=darwin-elcapitan-x86_64</pre>

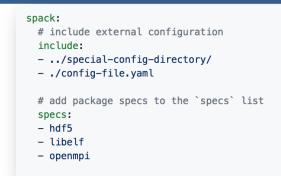


Spack environments enable users to build customized stacks from an abstract description



- spack.yaml describes project requirements
- spack.lock describes exactly what versions/configurations were installed, allows them to be reproduced.
- Can be used to maintain configuration of a software stack. Can easily version an environment in a repository

Simple spack.yaml file



Concrete spack.lock file (generated)

```
"concrete_specs": {
  "6s63so2kstp3zyvjezglndmavy6l3nul": {
    "hdf5": {
        "version": "1.10.5",
        "arch": {
            "platform": "darwin",
            "platform_os": "mojave",
            "target": "x86_64"
        },
        "compiler": {
            "name": "clang",
            "version": "10.0.0-apple"
        },
        "namespace": "builti
        "parameters
```

We'll resume at: 10:30pm EDT

Find the slides and associated scripts here:

spack-tutorial.readthedocs.io

Remember to join Spack slack so you can get help after ISC!

slack.spack.io Join the **#tutorial** channel!

🚸 Spack	Docs » Tutorial: Sp
latest	Tutorial: S
Search docs	This is a full-day int Practice and Experi 2019.
Main Spack Documentation	You can use these r and read the live de
Basic Installation Tutorial Configuration Tutorial Package Creation Tutorial	Slides Managing INC Software Complexity with Spack State Software Complexity with Managing INC Software Complexity with Managing IN
Developer Workflows Tutorial B Read the Docs ∨: latest ▼	Practice and Experi
Versions latest sc18 sc17 sc16 riken19	Chicago, IL, USA.
pearc19 nsf19 lanl19 isc19 ecp19 Downloads HTML On Read the Docs	Live Demos We provide scripts sections in the slide
Project Home Builds Downloads On GitHub View Edit Search	1. We provide tutorial on y the containe
Search docs	2. When we ho unfamiliar w

Environments, spack.yaml and spack.lock

Follow script at **spack-tutorial.readthedocs.io**



Join **#tutorial** on Slack: **slack.spack.io** Materials: **spack-tutorial.readthedocs.io**

LLNL-PRES-806064

Hands-on Time: Configuration

Follow script at script at spack-tutorial.readthedocs.io



Join **#tutorial** on Slack: **slack.spack.io** Materials: **spack-tutorial.readthedocs.io**

LLNL-PRES-806064

We'll resume at: 1:30pm EDT

Find the slides and associated scripts here:

spack-tutorial.readthedocs.io

Remember to join Spack slack so you can get help after ISC!

slack.spack.io Join the **#tutorial** channel!

🚸 Spack	Docs » Tutorial: Sp
latest	Tutorial: S
Search docs	This is a full-day int Practice and Experi 2019.
Main Spack Documentation	You can use these r and read the live de
Basic Installation Tutorial Configuration Tutorial Package Creation Tutorial	Slides Managing HPC Software Complexity with Spack
Developer Workflows Tutorial	a sum and and a sum of a sum o
Versions latest sc18 sc17 sc16 riken19	Practice and Experi Chicago, IL, USA.
pearc19 nsf19 lanl19 isc19 ecp19 Downloads HTML On Read the Docs	Live Demos We provide scripts sections in the slide
Project Home Builds Downloads On GitHub View Edit Search	1. We provide tutorial on y the containe
Search docs	2. When we ho unfamiliar w You should now be

Hands-on Time: Creating Packages

Follow script at **spack-tutorial.readthedocs.io**



Join **#tutorial** on Slack: **slack.spack.io** Materials: **spack-tutorial.readthedocs.io**

Hands-on Time: Developer Workflows

Follow script at script at spack-tutorial.readthedocs.io



Join #tutorial on Slack: slack.spack.io Materials: spack-tutorial.readthedocs.io

Hands-on Time: Scripting

Follow script at script at spack-tutorial.readthedocs.io



Join **#tutorial** on Slack: **slack.spack.io** Materials: **spack-tutorial.readthedocs.io**

LLNL-PRES-806064

We'll resume at: 3:30pm EDT

Find the slides and associated scripts here:

spack-tutorial.readthedocs.io

Remember to join Spack slack so you can get help after ISC!

slack.spack.io Join the #tutorial channel!

This is a full-da Practice and Ex 2019. You can use th and read the liv Slides
Practice and Ex 2019. You can use th and read the liv Slides
You can use th and read the liv Slides
and read the liv
and read the liv
Slides
 Managina MIC Software Complexit
 Managina MIC Software Complexit
Managing HPC Software Complexit Spack
E La M
Planner de la constant
Practice and E
Chicago, IL, US
Live Demos
Live Demos
We provide sci
sections in the
1 \A/a ana
1. We prov tutorial
the con
2. When v
unfamil

Hands-on Time: Modules

Follow script at script at spack-tutorial.readthedocs.io



Join **#tutorial** on Slack: slack.spack.io Materials: spack-tutorial.readthedocs.io

LLNL-PRES-806064

Hands-on Time: Mirrors and Build Caches

Follow script at **spack-tutorial.readthedocs.io**



Join **#tutorial** on Slack: **slack.spack.io** Materials: **spack-tutorial.readthedocs.io**

LLNL-PRES-806064

More Features and the Road Ahead

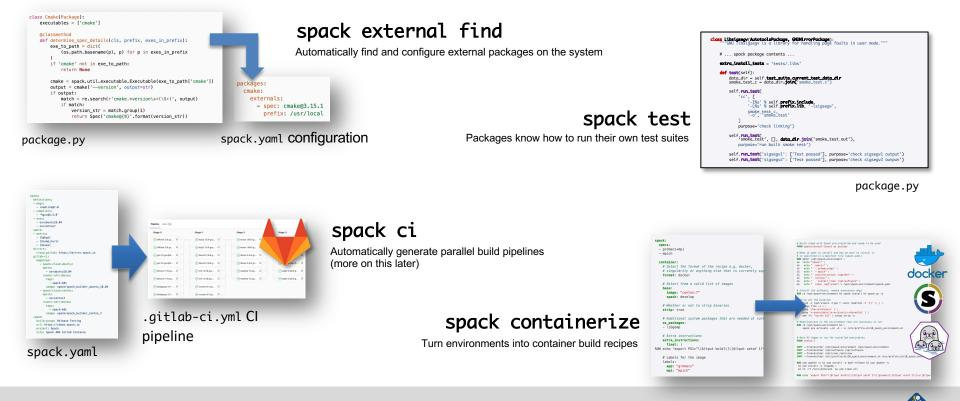
Join #tutorial on Slack: spackpm.herokuapp.com Materials: spack-tutorial.readthedocs.io

LLNL-PRES-806064



51

Environments have enabled us to add build many features to support developer workflows



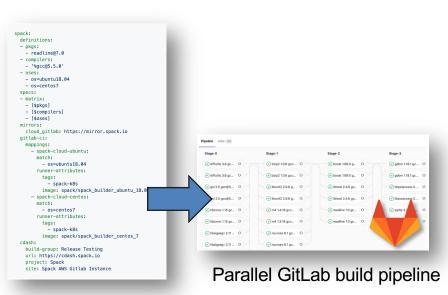
Join #tutorial on Slack: slack.spack.io

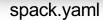
Materials: spack-tutorial.readthedocs.io

LLNL-PRES-806064

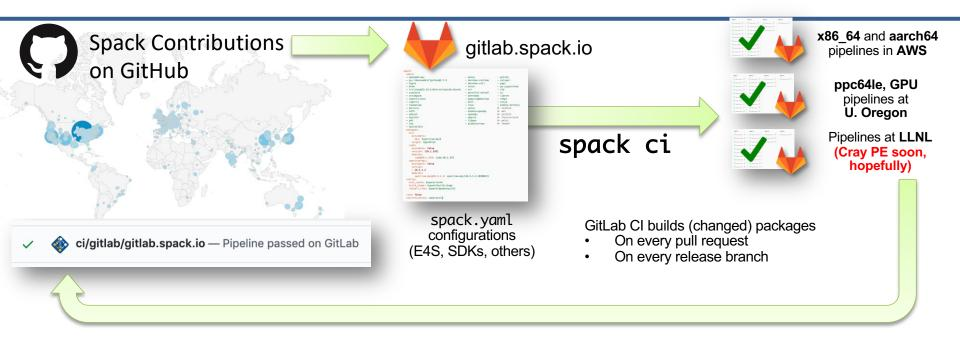
Spack environments are the foundation of Spack CI

- spack ci enables any environment to be turned into a build pipeline
- Pipeline generates a .gitlab-ci.yml file from spack.lock
- Pipelines can be used just to build, or to generate relocatable binary packages
 - Binary packages can be used to keep the same build from running twice
- Same repository used for spack.yaml can generate pipelines for project





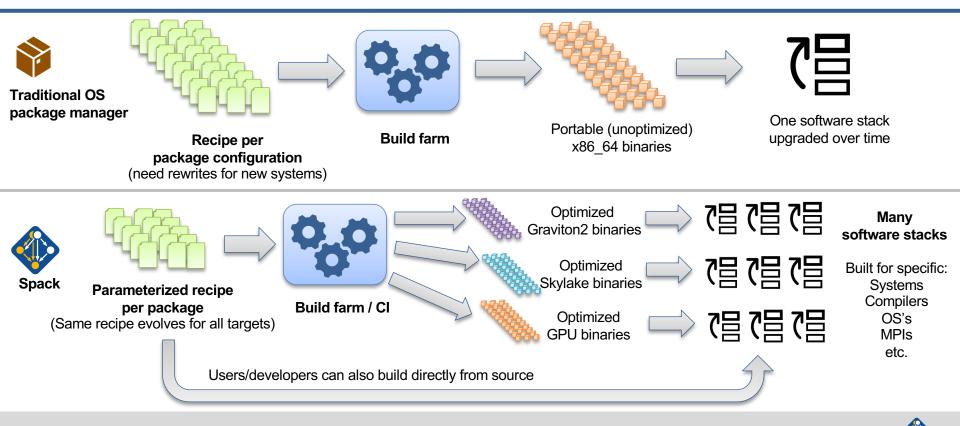
We are building a supply chain for HPC



- New security model supports untrusted contributions from forks
 - Sandboxed build caches for test builds; Authoritative builds on mainline only after approved merge

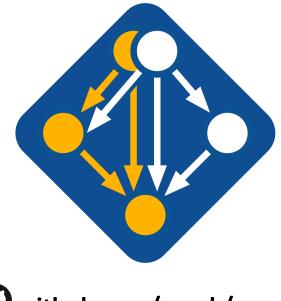
This CI has greatly increased reliability of builds for users

Spack's model lowers the maintenance burden of optimized software stacks



Spack v0.18.0 was released on May 28!

- Major new features:
 - 1. -- reuse enabled by default
 - Reuse installed packages and build caches
 - Use spack install --fresh to get the old behavior
 - 2. Finer-grained spec hash + provenance
 - 3. Better error messages
 - 4. Unify when possible in environments
 - 5. Cray manifest support
 - 6. Windows support
 - 7. New binary format + hardened package signing
 - 8. Bootstrap mirror generation (for air gaps)
 - 9. Makefile generation
 - 10. Conditional variant values and sticky variants



J github.com/spack/spack



With v0.18, Spack has a public binary cache

latest v0.18.x release binaries
spack mirror add https://binaries.spack.io/releases/v0.18

rolling release: bleeding edge binaries
spack mirror add https://binaries.spack.io/develop

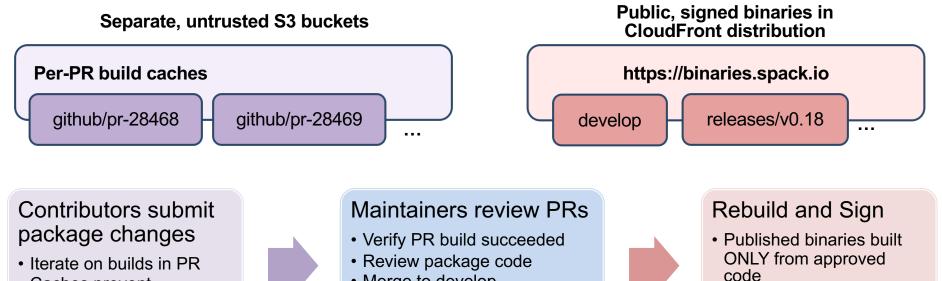
x86 64

- Over 3,000 builds in the cache so far:
 - Amazon Linux 2 x86_64_v4
 - Amazon Linux 2 aarch64
 - Amazon Linux 2 graviton2
 - Ubuntu 18.04
- Expect this list to expand!





Our infrastructure enables us to sustainably manage a binary distro



 Caches prevent unnecessary rebuilds

LLNL-PRES-806064

Merge to develop

- Protected signing runners
- Ephemeral keys

- Moves bulk of binary maintenance upstream, onto PRs
 - Production binaries never reuse binaries from untrusted environment



Spack v0.18 uses a different hash to identify builds

Coarse DAG hash prior to v0.18:

- Hash included nodes and metadata about their link and run dependencies
- Information about build dependencies was not stored (to avoid rapidly changing hashes)
- Hash would not change if one of your package.py files was updated

• Full DAG hash in v0.18:

- Includes metadata about build, link, and run dependencies (all dependencies)
- Database stores build dependencies (better provenance)
- Hash includes a canonical hash of the package, py recipe

Some important points:

- Hashes of alread-installed specs and buildcaches will not change
- Churn is minimized by enabling --reuse by default (no issues with hash misses)
 - Won't rebuild every time there is a new cmake version, unless you ask for it with --fresh
- You can now have graphs now with multiple versions of the same build dependency

Spack can now find Cray PE manifests

- May 2022 Cray PE will ship with Spack-friendly package descriptions
- You can find installed packages and register them as externals with:

spack external read-cray-manifest

- This will register packages from the PE with Spack
 - Adds to database and packages.yaml
 - Use spack install --reuse to build with found packages.
- Should result in much less configuration required to use the Cray PE



Unifiying when possible in environments

- Spack environments have traditionally concretized two ways:
 - together: can only have one version of every dependency
 - separately: each package in the environment can have its own
- unify:when_possible feature is a best-effort middle ground:
 - Dependencies that can be consolidated (e.g. to an old/middle version) will be
 - Dependencies that conflict will be built separately
 - RPATH will continue to help keep things sane
- Solver work to do this was quite complex
 - Using multi-shot solving
 - Solve for runtime dependencies first
 - Then solve for build dependencies
 - Not fully optimal, but very fast
 - Approach brought E4S environment concretization from 2 hrs to ~1 minutes

```
concretizer:
unify: when_possible
```

Spack on Windows is here!

- Until now, we've only supported Linux and macs
- Initial Windows support is in
 - Lots of core work to get to this point
 - Still a long way to go for all features
- 14 package files ported to Windows initially
 - Need more hoping the community will help!
- Kitware and TechX did main development of this feature
- Hoping this gets us more exposure in other communities







Future CI directions focus on scalability and testing

- Scaling tests up to handle every PR has been very difficult
 - Driven by GitLab
 - Using Kubernetes builders
 - Using a cluster at U. Oregon
- Concretization of large environments was slowing turnaround
 - 55 min to concretize E4S environment (each spec separately)
 - Brought this down to 2.5 min with parallelization and caching
 - when_possible will help even more, as it reduces this to one solve
- Amazon and E4S/UO team helping to pinpoint errors
- We are now doing about 100,000 builds/month
- Once we have a stable, rolling release of spack develop branch, we'll make the build cache public
 - Rolling binaries for develop
 - Long-lived snapshots for each release

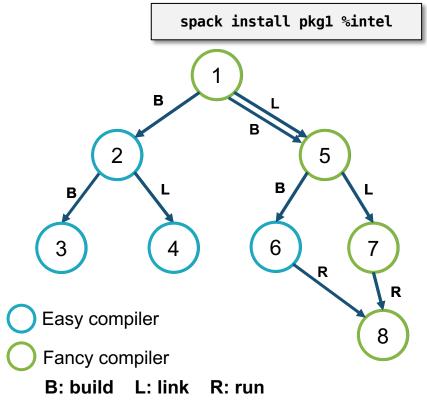
		Not Sec					
Bios = ryt	wapo can r bn Lis to bei t fb	in Lolipop Redfin 30 3pash v binaries v	· AND · Britz-to-wash	I = 0385 €CP = LLN	L + BULD + BoiCon	SigiCS k8x-sheat 3	polity codecay
Summary							
Period Beginn	ing: 2021-09-22 07:48:34.025	i+00					
Period Ending	: 2021-10-20 15:40:00.572+0	0					
Number of Jol	ss: 107465						
Number of Fai	iled Jobs, all types: 6567						
Number of Fai	iled Jobs, system failures onl	ly: 725					
Shortcuts							
	es, Last 4 Hours es, Overview						
 Job Tim 	es, Detailed						
Runner	System Failures, by Runner, L	ast 4 Hours					
Runner Runner	System Failures, by Runner, L System Failures, by Runner						
Runner Runner Runner	System Failures, by Runner, L System Failures, by Runner System Failures, by Type, Las						
Runner Runner Runner Runner	System Failures, by Runner, L System Failures, by Runner						
Runner Runner Runner Runner	System Failures, by Runner, L System Failures, by Runner System Failures, by Type, Las System Failures, by Type						
Runner Runner Runner Runner	System Failures, by Runner, L System Failures, by Runner System Failures, by Type, Las System Failures, by Type						
Runner Runner Runner Runner Runner	System Failures, by Runner, L System Failures, by Runner System Failures, by Type, Las System Failures, by Type						
Runner Runner Runner Runner Runner	System Failures, by Runner, L System Failures, by Runner System Failures, by Type, Las System Failures, by Type System Failures, Last 20		n	pct_uo	pct_aws		
Runner Runner Runner Runner Job Times,	System Failures, by Runner, L System Failures, by Runner System Failures, by Type, Las System Failures, by Type System Failures, Last 20 Last 4 Hours	t 4 Hours	n 78	pct_u0 99%	pct_aws 1%		
Runner Runner Runner Runner Runner Job Times, name	System Failures, by Runner, L System Failures, by Runner System Failures, by Type, Lass System Failures, by Type Last 4 Hours total_runtime	avg_runtime					
Runner Runner Runner Runner Runner Runner Runner Runner Runner	System Failures, by Runner, System Failures, by Runner, System Failures, by Type, Las System Failures, by Type System Failures, Last 20 Last I Hours total_runtime 07:33:48.248	avg_runtime 00:05:49.080103	78	99%	1%		
Runner Runner Runner Runner Runner Runner Runner Runner rebuild generate	System Failures, by Ronner, Ly System Failures, by Type, Las System Failures, by Type Last t Hours total_runtime 07:33:48.248 01:56:50.512	avg_runtime 00.05:49.080103 00.02:29.15983	78	99% 94%	1%		
Runner Runner Runner Runner Runner Runner Runner Runner rebuild generate	System Failures, by Ronner, Ly System Failures, by Type, Las System Failures, by Type Last t Hours total_runtime 07:33:48.248 01:56:50.512	avg_runtime 00.05:49.080103 00.02:29.15983	78	99% 94%	1%		
Runner Runner Runner Runner Runner Runner Job Times, aame rebuild generate service	System Fallence, Sp Reamer System Fallence, Sp Type, Sp System Fallence, Sp Type, Sp System Fallence, Sp Type, Sp System Fallence, Last 20	avg_runtime 00.05:49.080103 00.02:29.15983	78	99% 94%	1%		
Runner Runner Runner Runner Runner Runner Runner Runner rebuild generate	System Fallence, Sp Reamer System Fallence, Sp Type, Sp System Fallence, Sp Type, Sp System Fallence, Sp Type, Sp System Fallence, Last 20	avg_runtime 00.05:49.080103 00.02:29.15983	78	99% 94%	1%		

https://stats.e4s.io



Spack v0.19 roadmap: Separate concretization of build dependencies

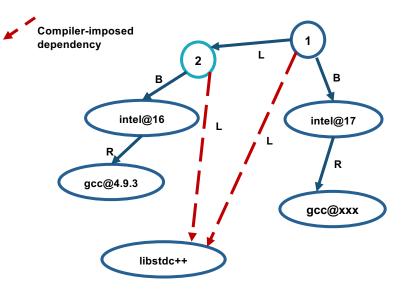
- We want to:
 - Build build dependencies with the "easy" compilers
 - Build rest of DAG (the link/run dependencies) with the fancy compiler
- 2 approaches to modify concretization:
 - 1. Separate solves
 - Solve run and link dependencies first
 - Solve for build dependencies separately
 - May restrict possible solutions (build ←→ run env constraints)
 - 2. Separate models
 - Allow a bigger space of packages in the solve
 - Solve all runtime environments together
 - May explode (even more) combinatorially





Spack 0.19 Roadmap: compilers as dependencies

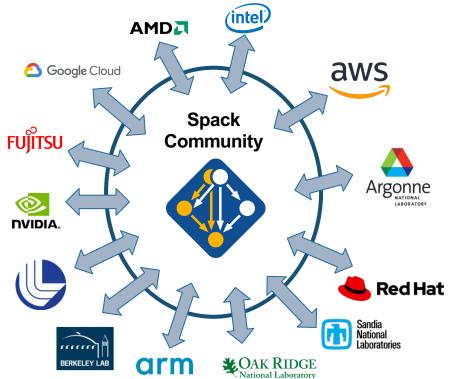
- We need deeper modeling of compilers to handle compiler interoperability
 - libstdc++, libc++ compatibility
 - Compilers that depend on compilers
 - Linking executables with multiple compilers
- First prototype is complete!
 - We've done successful builds of some packages using compilers as dependencies
 - We need the new concretizer to move forward!
- Packages that depend on languages
 - Depend on cxx@2011, cxx@2017, fortran@1995, etc
 - Depend on **openmp@4.5**, other compiler features
 - Model languages, openmp, cuda, etc. as virtuals



Compilers and runtime libs fully modeled as dependencies

Spack's long-term strategy is based around broad adoption and collaboration

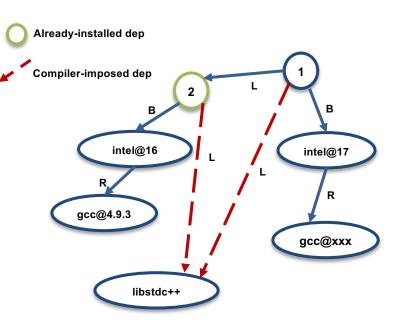
- Not sustainable without a community
 - Broad adoption incentivizes contributors
 - Cloud resources and automation absolutely necessary
- Spack preserves build knowledge in a cross-platform, reusable way
 - Minimize rewriting recipes when porting
- CI ensures builds continue to work as packages evolve
 - Keep packages flexible but verify key configurations
- Growing contributor base and continuing to automate are the most important priorities
 - 377 contributors to 0.18 release!





Spack 0.19 Roadmap: compilers as dependencies

- We need deeper modeling of compilers to handle compiler interoperability
 - libstdc++, libc++ compatibility
 - Compilers that depend on compilers
 - Linking executables with multiple compilers
- First prototype is complete!
 - We've done successful builds of some packages using compilers as dependencies
 - We need the new concretizer to move forward!
- Packages that depend on languages
 - Depend on cxx@2011, cxx@2017, fortran@1995, etc
 - Depend on openmp@4.5, other compiler features
 - Model languages, openmp, cuda, etc. as virtuals

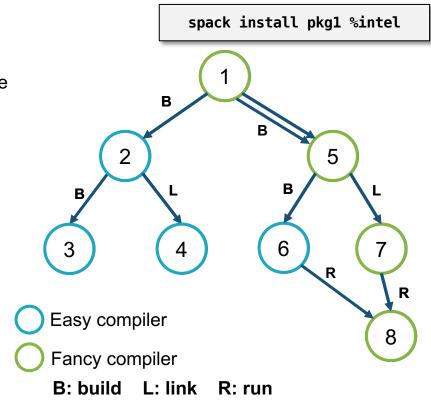


Compilers and runtime libs fully modeled as dependencies



Separate concretization of build dependencies

- We want to:
 - Build build dependencies with the "easy" compilers
 - Build rest of DAG (the link/run dependencies) with the fancy compiler
- This required significant concretizer modifications
- · Gets into issues like bootstrapping





When would we go 1.0?

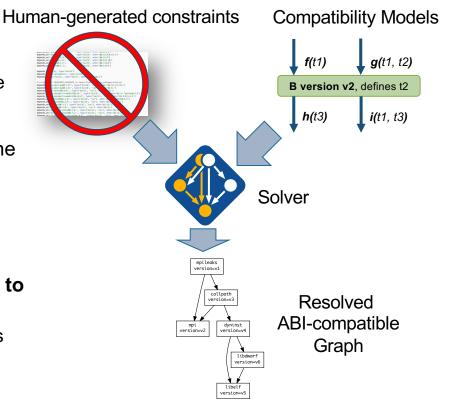
- Big things we've wanted for 1.0 are:
 - New concretizer
 - production CI
 - production public build cache
 - Compilers as dependencies
 - Stable package API
 - Enables separate package repository
- •After 0.19 we will hopefully have all of these

– Maybe there won't be a 0.20!



Ongoing research: BUILD is a 3-year research project, started at LLNL in 2020

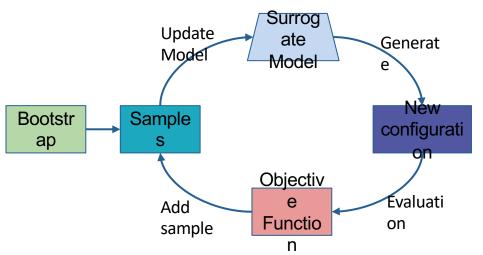
- Basic premise: humans can't generate all the compatibility constraints
 - Version ranges, conflicts, in Spack packages not precise
 - rely on maintainers to get right.
- BUILD aims to understand software compatibility at the binary level
 - Develop ABI compatibility models
 - Enable *automatic* and ABI-compatible reuse of system binaries, foreign binary packages
- WIP: better dependency solvers can enable users to solve *around* system dependencies
 - find "closest" match to a prior build, using new packages
 - Reproduce a prior build with new requirements





Reliabuild: An Active Learning based Configuration Selection Framework^{*}



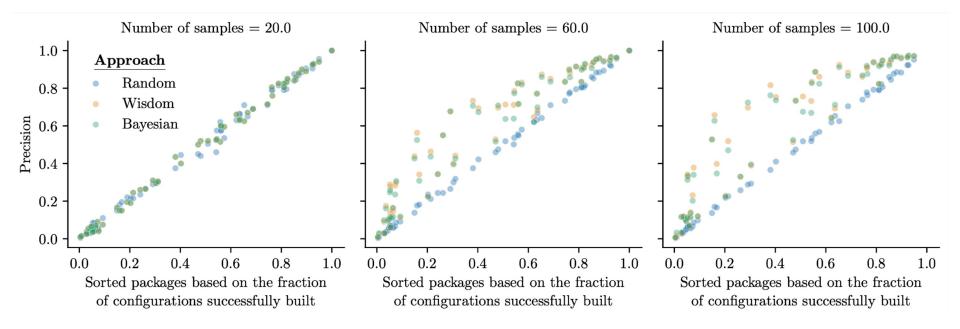


Reliabuild iterates between fitting model and using it to select samples

- An active-learning-based approach for identifying highfidelity package build configurations
- Iterative sampling method using only a limited set of samples.
 - —Šuitable when the true objective function evaluations are expensive
- Surrogate model is used to compute the value of the objective for a configuration

^{*}Reliabuild: Searching for High-Fidelity Builds Using Active Learning; H.Menon, K. Parasyris, T. Scogland, T. Gamblin; MSR'2022

Reliabuild has significantly higher precision than *Random* selection





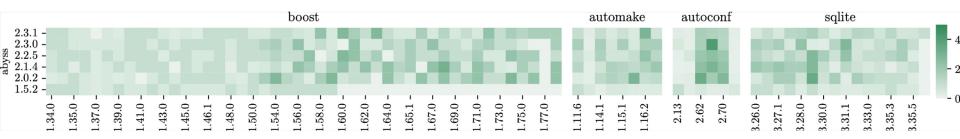
Package Importance Analysis

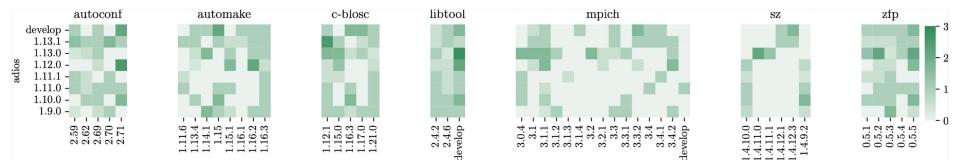
Root package	Dependency ranking				
abyss	autoconf: 0.37	autoconf+m4: 0.37	autoconf+perl: 0.37	libtool+autoconf: 0.29	abyss+autoconf: 0.27
adios	autoconf+perl: 0.27	autoconf+m4: 0.27	autoconf: 0.27	libtool: 0.22	libtool+m4: 0.22
ascent	vtk-h+openmpi: 0.14	vtk-h: 0.14	vtk-h+vtk-m: 0.14	conduit+zlib: 0.12	conduit+hdf5: 0.12
axom	lua: 0.08	lua+ncurses: 0.08	lua+readline: 0.08	lua+unzip: 0.08	axom+openmpi: 0.07
bolt	autoconf+perl: 0.37	autoconf+m4: 0.37	autoconf: 0.37	automake+autoconf: 0.32	automake+perl: 0.30
hypre	openblas+perl: 0.07	openblas: 0.07	hypre+openblas: 0.03	hypre+mpich: 0.02	mpich+findutils: 0.01
hpx	hpx+boost: 0.24	hpx+hwloc: 0.24	hpx+pkgconf: 0.24	hpx+python: 0.24	hpx: 0.24
heffte	heffte: 0.35	heffte+openmpi: 0.30	heffte+fftw: 0.24	cuda+libxml2: 0.19	mpich+findutils: 0.19
hdf5	mpich+findutils: 0.03	mpich+pkgconf: 0.03	mpich+libxml2: 0.03	mpich: 0.03	mpich+libpciaccess: 0.03
ninja	ninja+python: 0.03	python+ncurses: 0.01	python+readline: 0.01	python+pkgconf: 0.01	python+libffi: 0.01
omega-h	omega-h+zlib: 0.24	trilinos: 0.24	trilinos+openblas: 0.24	omega-h: 0.24	omega-h+trilinos: 0.18
openmpi	json-c: 0.30	mariadb+lz4: 0.30	meson: 0.30	gmp: 0.30	python+libffi: 0.30
openpmd-api	hdf5: 0.19	hdf5+zlib: 0.19	hdf5+openmpi: 0.19	hdf5+pkgconf: 0.19	hdf5+cmake: 0.19
papyrus	papyrus+mpich: 0.11	cmake+ncurses: 0.08	cmake: 0.08	papyrus+cmake: 0.08	mpich+findutils: 0.04
plasma	plasma: 0.52	plasma+openblas: 0.26	openblas+perl: 0.13	openblas: 0.13	plasma+cmake: 0.12

- A particular choice of version for packages can significantly affect the build outcome
- Importance metric: We use Jensen-Shannon (JS) divergence to compute the difference between the good and bad distribution.
- Some packages impact the build outcome more than others

Relative ranking of dependencies based on importance can guide the exploration process

Pairwise Version Constraints Analysis

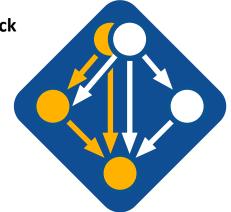






Join the Spack community!

- There are lots of ways to get involved!
 - Contribute packages, documentation, or features at **github.com/spack/spack**
 - Contribute your configurations to github.com/spack/spack-configs
- Talk to us!
 - You're already on our **Slack channel** (spackpm.herokuapp.com)
 - Join our Google Group (see GitHub repo for info)
 - Submit GitHub issues and pull requests!







We hope to make distributing & using HPC software easy!

Join #tutorial on Slack: slack.spack.io

Materials: spack-tutorial.readthedocs.io





Disclaimer

This document was prepared as an account of work sponsored by an agency of the United States government. Neither the United States government nor Lawrence Livermore National Security, LLC, nor any of their employees makes any warranty, expressed or implied, or assumes any legal liability or responsibility for the accuracy, completeness, or usefulness of any information, apparatus, product, or process disclosed, or represents that its use would not infringe privately owned rights. Reference herein to any specific commercial product, process, or service by trade name, trademark, manufacturer, or otherwise does not necessarily constitute or imply its endorsement, recommendation, or favoring by the United States government or Lawrence Livermore National Security, LLC. The views and opinions of authors expressed herein do not necessarily state or reflect those of the United States government or Lawrence Livermore National Security, LLC, and shall not be used for advertising or product endorsement purposes.